RESEARCH ARTICLE

Open Access



Seasonal influenza vaccination in patients with COPD: a systematic literature review

Rafik Bekkat-Berkani^{1,8*}, Tom Wilkinson², Philippe Buchy³, Gael Dos Santos^{4,6}, Dimitris Stefanidis^{1,7}, Jeanne-Marie Devaster⁵ and Nadia Meyer¹

Abstract

Background: Influenza is a frequent cause of exacerbations of chronic obstructive pulmonary disease (COPD). Exacerbations are associated with worsening of the airflow obstruction, hospitalisation, reduced quality of life, disease progression, death, and ultimately, substantial healthcare-related costs. Despite longstanding recommendations to vaccinate vulnerable high-risk groups against seasonal influenza, including patients with COPD, vaccination rates remain sub-optimal in this population.

Methods: We conducted a systematic review to summarise current evidence from randomised controlled trials (RCTs) and observational studies on the immunogenicity, safety, efficacy, and effectiveness of seasonal influenza vaccination in patients with COPD. The selection of relevant articles was based on a three-step selection procedure according to predefined inclusion and exclusion criteria. The search yielded 650 unique hits of which 48 eligible articles were screened in full-text.

Results: Seventeen articles describing 13 different studies were found to be pertinent to this review. Results of four RCTs and one observational study demonstrate that seasonal influenza vaccination is immunogenic in patients with COPD. Two studies assessed the occurrence of COPD exacerbations 14 days after influenza vaccination and found no evidence of an increased risk of exacerbation. Three RCTs showed no significant difference in the occurrence of systemic effects between groups receiving influenza vaccine or placebo. Six out of seven studies on vaccine efficacy or effectiveness indicated long-term benefits of seasonal influenza vaccination, such as reduced number of exacerbations, reduced hospitalisations and outpatient visits, and decreased all-cause and respiratory mortality.

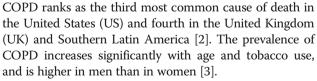
Conclusions: Additional large and well-designed observational studies would contribute to understanding the impact of disease severity and patient characteristics on the response to influenza vaccination. Overall, the evidence supports a positive benefit-risk ratio for seasonal influenza vaccination in patients with COPD, and supports current vaccination recommendations in this population.

Keywords: Influenza, Vaccination, COPD, Immunogenicity, Efficacy, Effectiveness, Systematic review

Background

Chronic obstructive pulmonary disease (COPD) is a major cause of morbidity and mortality with a significant disease burden in both primary and secondary care. In 2010, 384 million individuals worldwide were estimated to have COPD, with a global prevalence of 11.7% [1]. COPD is the most common cause of death due to chronic respiratory disease, with 2.9 million deaths estimated in 2013 [2].

¹GSK, Wavre, Belgium



There is no known cure for COPD, but the symptoms are treatable and disease progression can be delayed [4]. The frequency and severity of COPD exacerbations is strongly linked to disease progression, quality of life, hospitalisation, morbidity and mortality [5]. Exacerbations of COPD are characterised by acute worsening of symptoms due to airflow restriction resulting from



© The Author(s). 2017 **Open Access** This article is distributed under the terms of the Creative Commons Attribution 4.0 International License (http://creativecommons.org/licenses/by/4.0/), which permits unrestricted use, distribution, and reproduction in any medium, provided you give appropriate credit to the original author(s) and the source, provide a link to the Creative Commons license, and indicate if changes were made. The Creative Commons Public Domain Dedication waiver (http://creativecommons.org/publicdomain/zero/1.0/) applies to the data made available in this article, unless otherwise stated.

^{*} Correspondence: Rafik.X.Bekkat-Berkani@gsk.com

⁸Present address: GSK, 5 Crescent Drive, Philadelphia, PA 19112, USA Full list of author information is available at the end of the article

At least 70% of COPD exacerbations are infectious in origin, with respiratory viruses identified in approximately 30% of cases [7, 8]. In a review of the literature, influenza was the second most common virus identified associated with COPD exacerbations, with a prevalence ranging from 2.5 to 11.6%, the first one being the rhinovirus (prevalence 7.2 to 27.3%) [8]. Bacterial and viral co-infections may also occur, and bacterial infection may complicate an initial viral infection.

In view of the role of influenza in contributing to COPD exacerbations, the associated complications and their related healthcare costs, immunisation against influenza is recommended for all patients with COPD by the World Health Organization (WHO), the US Centers for Disease Control and Prevention, the European Centre for Disease Control and Prevention (ECDC), and numerous national agencies [9-11]. Descriptive population-based and cohort studies have shown that influenza vaccination significantly reduces hospitalisations and mortality in patients with COPD [12-14]. Nevertheless, influenza vaccination coverage rates remain below target in many countries. US 2014-15 coverage of high-risk adults between 18 and 64 years with influenza vaccine was 47.6%, and 66.7% in adults \geq 65 years, both below the target of 70% [15]. The European target for vaccine coverage among individuals with chronic medical conditions is 75%. In 2012-13 median influenza vaccine coverage for this population was 45.6%, ranging from 28.0 to 80.2% across the 7 reporting countries [9].

The currently available seasonal influenza vaccines are either trivalent vaccines (TIVs) containing one strain of each of the two subtypes of influenza A virus (A/H1N1 and A/H3N2) and one of the two co-circulating B-virus lineages (B/Victoria or B/Yamagata), or (since 2012 in several countries) quadrivalent vaccines (QIVs) containing both influenza A subtypes mentioned above, and both influenza B co-circulating lineages (B/Victoria and B/Yamagata) [16]. QIVs are expected to provide broader protection than TIVs against co-circulation of influenza type B viruses that occurs each season, and in seasons characterised by either an unpredicted mismatch between the influenza B lineage contained in the vaccine and the predominantly circulating type B lineage [16, 17].

A Cochrane literature review of randomised controlled trials (RCTs) published by Poole et al., in 2006 concluded that influenza vaccination appears to reduce exacerbations of COPD, although this was based on a limited number of reports [18]. An update of the Cochrane review in 2010 did not result in additional studies. We conducted an updated systematic literature review to summarise the current evidence from RCTs and observational studies on the immunogenicity, safety, efficacy and effectiveness, quality of life and preventable treatment costs of seasonal influenza vaccination in patients with COPD. The aim of the review is to inform healthcare professionals on the reported risks and benefits of seasonal influenza vaccination in patients with COPD.

Methods

The systematic literature review followed Cochrane guidelines and Preferred Reporting Items for Systematic Reviews and Meta-Analysis (PRISMA) guidelines [19, 20].

Search strategy

The literature search was performed in the PubMed, Embase and Cochrane Library databases from January 1st 1990 to September 15th 2015. Search strings combining terms for "COPD", "influenza", and "vaccination" were used. The complete search strategy is provided in the Additional file 1. No geographic or language limitation was applied.

Inclusion and exclusion criteria

Databases were searched for publications on individuals with COPD and influenza vaccination. RCTs and observational studies describing the immunogenicity, safety, efficacy and effectiveness, quality of life and preventable treatment costs of seasonal influenza vaccination on COPD outcomes were included. Articles had to include data relevant to the objectives. The following studies were excluded: 1) Studies including patient groups with a mix of pulmonary diseases if results were not presented for COPD separately; 2) Studies with co-administration of pneumococcal vaccine to avoid confounding vaccine effects; 3) Efficacy studies without a control group receiving placebo; 4) Studies evaluating pandemic influenza vaccines only; 5) Letters to the editor, editorials, case reports or comments; 6) Articles published in languages other than English, Spanish, Italian, French, Dutch or German; 7) Studies of insufficient methodological quality (as determined below); 8) Studies with mixed results for adults and children with no data presented separately; 9) Modelling studies.

Study selection and critical appraisal

Articles were selected by a three-step selection procedure based on 1) screening of title and abstract, 2) screening of full-text article, and 3) final screening during the dataextraction phase. Titles and abstracts retrieved from the three databases (the PubMed, Embase and Cochrane Library) were screened in duplicate by two researchers independently from each other. The results were compared and discussed; all selected references from the two researchers were included for full text selection. The first 10% of the full text articles was critically appraised in duplicate by two independent researchers. In case of discrepancy or disagreements, a third researcher was consulted. If multiple articles reported on the same study, only the most relevant or most comprehensive article was included in this review. The methodological quality of each of the included studies was evaluated using checklists from the Scottish Intercollegiate Guidelines Network [21].

Data extraction

Data were extracted into pre-defined evidence tables containing information on study characteristics (country, design, influenza season, follow-up period and setting); study population (inclusion and exclusion criteria, age, gender and case definition); study results and critical appraisal. Four articles were excluded, because they did not provide additional information to the articles included in this systematic review [22–25]. Data are presented as expressed in the original study, no recalculations were done. Because of the diverse range of study designs and many different outcome measures results could not be summarised in a meta-analysis.

Definitions

Strain-specific immune responses to the influenza virus haemagglutinin surface glycoprotein measured by a haemagglutination inhibition (HI) test are widely accepted indicators of immunogenicity. Seroconversion is at least a 4-fold increase in serum HI titre post-vaccination compared with baseline. The seroconversion rate in a population is considered sufficient (meeting predefined criteria for licensure) for seasonal influenza vaccine by the European Committee for Medicinal Products for Human Use (CHMP) when above 40% in subjects aged 18-60 years and above 30% in subjects older than 60 years. The acceptable seroconversion rate for the US Center for Biologics Evaluation and Research (CBER) is when the lower limit of the 95% confidence interval (CI) is at least 40% in subjects aged 18-60 years and at least 30% in subjects older than 60 years [16, 26, 27].

The seroprotection rate is defined as the proportion of the population with HI titres \geq 1:40 at four weeks postvaccination. The seroprotection rate in a population is considered sufficient for seasonal influenza vaccines by CHMP when above 70% in subjects aged 18–60 years and above 60% in subjects older than 60 years, and by CBER when the lower limit of the 95% CI is at least 70% in 18–60 year olds and at least 60% in subjects older than 60 years [16, 26, 27].

Safety of vaccination was studied by comparing local and systemic effects of influenza and placebo vaccination. COPD exacerbations up to 14 days post-vaccination were considered a possible adverse effect of vaccination. The term reactogenicity refers to adverse events that are common and known to occur after vaccination and should be registered [28].

Vaccine efficacy is commonly defined as the direct effect of a vaccine measured in pre-licensure randomised clinical trials where vaccination is allocated under optimal conditions, comparing a vaccinated group with a placebo group in the same population. Vaccine effectiveness is a "real world" view of how a vaccine works under field conditions in a population once the vaccine is marketed [29, 30].

Results

The search yielded 650 unique hits of which 48 eligible articles were screened in full text. Seventeen articles describing 13 different studies were found to be pertinent to this review (Fig. 1).

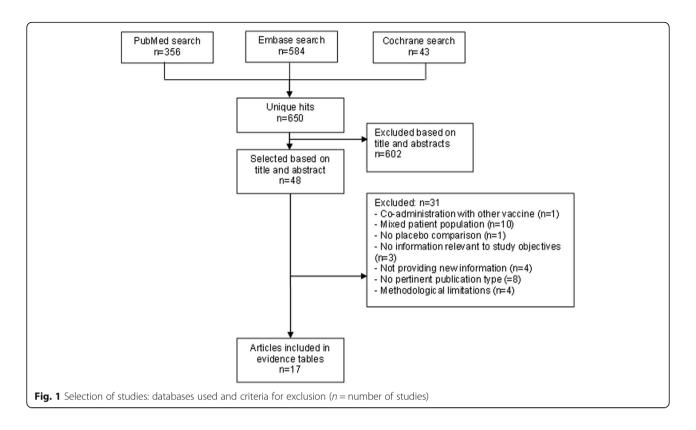
Characteristics of included studies

Table 1 shows the characteristics of the included studies. There were four RCTs reported in seven articles, and nine observational studies that included two prospective cohort studies, five retrospective cohort studies (reported in six articles), and two self-controlled case series (Table 1). The studies were performed across different influenza seasons in Australia, India, Spain, Taiwan, Thailand, UK and the US with sample sizes ranging from 29 to 40,741 subjects. The main risks of study bias are described in Table 1, the most frequent being self-reported outcomes, lack of *a priori* evaluations of study statistical power, retrospective design and limited information on exposure or outcome assessment. Seven of the 13 studies were assessed as being of acceptable quality (Table 1).

Immunogenicity of seasonal influenza vaccines

Five studies (four RCTs and one observational study) assessed the immunogenicity of TIVs in patients with COPD (Table 2 and Fig. 2a and b) [31–35]. The seroconversion rates ranged from 43 to 80.0% for A/H1N1, 53.1 to 84.1% for A/H3N2 and 34.4 to 61.3% for influenza B. [26, 27]. Predefined CHMP criteria, but not CBER criteria, used for licensure of seasonal influenza vaccines were met in all studies except for influenza type B in Gorse et al. [32] in which all subjects were \geq 50 years of age. In this study, the CHMP criteria were met for influenza B considering the criteria applicable to the >60 year age group.

In three studies in which seroprotection rates were measured four weeks after vaccination, at least 76.6% of subjects had titres \geq 1:40 for influenza A subtypes and 45.0 to 72.0% had titres \geq 1:40 for influenza B. Predefined CHMP and CBER licensure criteria were met in all studies for influenza type A, except for influenza A/H1N1



in one study conducted in Thailand [35]. Predefined CHMP criteria were met for influenza B in two out of three studies, but were not met using CBER criteria.

Safety and reactogenicity of seasonal influenza vaccines

Two studies assessed the occurrence of COPD exacerbations after influenza vaccination compared to either unvaccinated controls [36], or using a self-controlled method consisting of comparing a pre-defined vaccination period with other time periods in the influenza season for each vaccinated subject [37]. Neither study found evidence of an increased risk of exacerbation up to 14 days post-vaccination (Additional file 2). In one small RCT conducted in 29 subjects, spirometry results of a group receiving TIV plus trivalent live, cold-adapted influenza virus vaccine were compared with a group receiving TIV plus placebo. Spirometry did not change significantly after vaccination, and did not differ between treatment groups (Additional file 2) [33].

Two RCTs recorded local symptoms occurring at the vaccine injection sites [31, 38] (Additional file 2). Pain at the site of injection was the most frequently mentioned local reaction after vaccination. Other local reactions were itching, erythema and swelling. In one RCT that compared influenza vaccine with placebo, local reactions were recorded significantly more frequently after administration of the vaccine than after administration of placebo [38].

Three RCTs recorded the systemic effects of seasonal influenza vaccination (Additional file 2) [31, 38, 39]. The most frequently occurring systemic effects were myalgia, headache, fever and dyspnoea. There was no significant difference in the occurrence of systemic effects between group receiving influenza vaccine or placebo [38, 39].

Efficacy of seasonal influenza vaccines

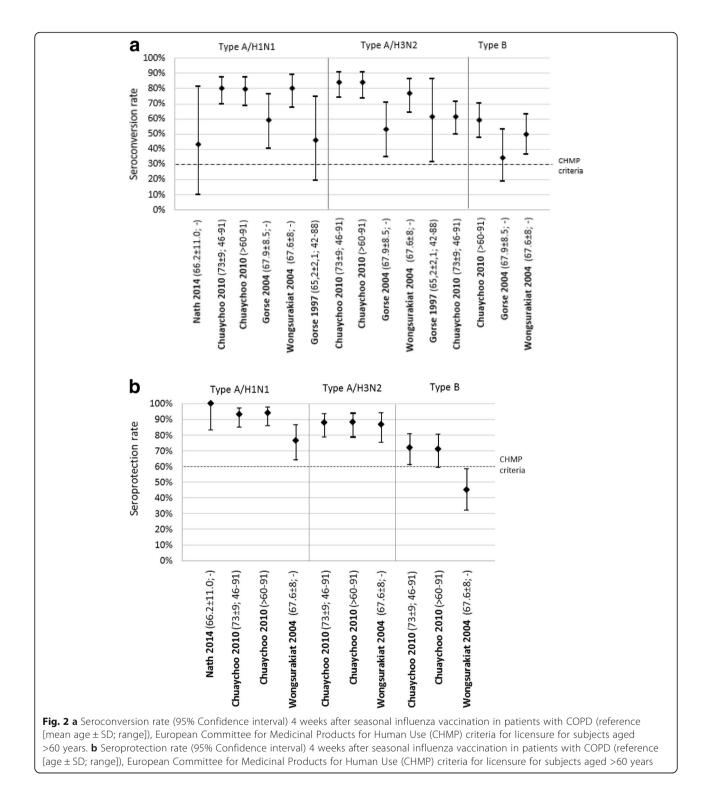
Only one placebo-controlled RCT (reported in two articles) described the efficacy of two doses of seasonal influenza vaccination in 125 previously unvaccinated patients with COPD [35, 40] (Table 3). After one year of follow-up, vaccinated patients experienced significantly (p = 0.005)fewer episodes of influenza-related acute respiratory illness (ARI) than unvaccinated patients, respectively four of 62 patients versus 17 of 63 patients. Vaccine efficacy of influenza vaccination in preventing ARI was 76% (Risk ratio [RR] 0.2, 95% confidence interval [CI] 0.06–0.7). Vaccinated patients also had significantly fewer outpatient visits episodes, respectively two of 62 versus 12 of 63 (p = 0.009) (Table 3) [35]. There was no statistically significant difference between vaccinated and unvaccinated in the number of hospitalisations (two in vaccinated and five in unvaccinated patients) or episodes of mechanical ventilation (none in vaccinated patients and three in unvaccinated patients). An analysis of the clinical presentation of ARI in vaccinated and unvaccinated patients showed that the incidence of common cold and acute exacerbation did not

Reference	Study design	aderence Structure design Study design Influenza season Mean (SD) Ane ^a Gender %	Mean (SD) Ade ^a	Gender %	N total	Outcome	Potential bias identified & expected impact
(Country)	(population)	(setting)			200		(Quality assessment ^b)
		Randomise	Randomised controlled trials				
Chuaychoo et al, 2010 [31] (Thailand)	Open label RCT (Patients with confirmed COPD)	2006–2007 (1 hospital COPD clinic)	73 (9)	90.7%	75	Immunogenicity Safety	No placebo-controlled group; open-label design; self-reported safety outcomes (LOW)
Gorse et al, 2004 ^c [32] (US)	Placebo-controlled RCT (Patients ≥ 50 years with confirmed COPD)	1998–1999 (20 Veterans affairs medical centres)	67.9 (8.5)/67.8 (8.2)	98.0/98.4%	2,215	Immunogenicity	Serum titres tested in 61 subject; no placebo-controlled/unvaccinated group (ACCEPTABLE)
Gorse et al., 2003^{c} [39]					2,215	Safety	Self-reported safety outcomes (ACCEPTABLE)
Kositanont et al., 2004 ^d [40] (Thailand)	Placebo-controlled RCT (2 doses 1 month apart)	1997–1998 (1 hospital COPD clinic)	67.6 (8)/69.1 (7)	95.2/93.7%	123	lmmunogenicity Efficacy	Self-reported safety outcomes (ACCEPTABLE)
Wongsurakiat et al. 2004a ^d [35]	(Patients with confirmed COPD)				125	lmmunogenicity Efficacy	
Wongsurakiat et al., 2004b ^d [38]					125	Safety	
Gorse et al., 1997 [33] (US)	RCT (Outpatients with confirmed COPD)	(Veterans affairs medical centres)	65.2 (2.1)	100%	29	Immunogenicity Safety	Small sample size; no estimate of study power; limited information on patient characteristics; males only (LOW)
		Observatio	Observational studies				
Nath et al., 2014 [34] (Australia)	Prospective cohort study (Patients with confirmed COPD)	2010 (outpatient clinics 1 hospital)	66.2 (11.0)/54.3 (14.5)	65.0/57.1%	34	Immunogenicity	Small sample size; no estimate of study power; significant differences between groups at baseline; serological response to only one vaccine strain (LOW)
Chen et al., 2013 ^e [45] (Taiwan)	Retrospective, Database study (Patients ≥ 55 years	2000–2007 (Taiwan National Health		58.9/53.4%	25,609	Effectiveness	Retrospective design; no estimate of study power (ACCEPTABLE)
Sung et al., 2014 ^e [46]	with COPU diagnosed using ICD-9 codes)	Insurance Research Dataset)	255	58.7/60.8%	7,722	Effectiveness	Retrospective design; estimate of study power (ACCEPTABLE)
Menon et al., 2008 [43] (India)	Self-controlled case series (Male patients with confirmed COPD)	2004–2006 (outpatient department 1 hospital)	64.8 (8)	100%	87	Effectiveness	Small sample size; no estimate of study power; males only; comparison of different influenza seasons (LOW)
Schembri et al., 2009 [42] (UK)	Retrospective, database study (Patients 2 40 year registered in the data base with COPD)	1988–2006 (The Health Improvement Network)	,	42.4/42.8%	40,741	Effectiveness	Retrospective design; no estimate of study power (ACCEPTABLE)
Vila-Córcoles et al., 2008 [41] (Spain)	Prospective cohort study (Community-dwelling 265 years olds registered with COPD in clinic record)	2002–2005 (8 urban health centres)	74.1 (6.8)/76.3 (6.9)	73.7/74.5%	1,298	Effectiveness	Significant differences between groups at baseline; no estimate of study power (ACCEPTABLE)

Ting et al., 2011 [36] (UK) Retros cohort confirr Montserrat-Candevila et al. Retros	-						
	Retrospective matched cohort study (Patients with confirmed COPD)	2005 (6 general practices)	68 (37–89)	64.8%	586	Safety	Retrospective design; sample size calculations performed but details not presented; limited information on patient characteristics; matched pairs of patients, but no results of matching (LOW)
	Retrospective cohort study (Patients registered with confirmed COPD)	2001–2002 (1 hospital)	75.6 (11.7)/57.1 (18.2)	65.2/60.5%	1,323	Effectiveness	Retrospective design; no estimate of study power (ACCEPTABLE)
Tata et al., 2003 [37] (UK) Databa contro (Randc patient OXMIS	Database study with self- controlled case series (Random sample of patients with COPD using OXMIS and READ codes)	1991–1994 (Clinical Practice Research Datalink, previously General Practice Research Database)	65-79	63%	2,100	Safety	Retrospective design; limited information on patient characteristics (ACCEPTABLE)
Wang et al., 2003 [12] Retros; based (Taiwan) old pa old pa identif mortal	Retrospective population- based cohort study (>65 years old patients with COPD identified using ICD-9 mortality codes)	2001	No data for patients with COPD 102,698 elderly	nts with COPD	102,698 elderly	Effectiveness	Retrospective database design; no estimate of study power; COPD identified from mortality ICD-9 codes; Reason for risk status not known; limited information on patient characteristics (LOW)
<i>N</i> number of subjects, <i>RCT</i> randomised controlled trial, <i>SD</i> standard deviation, <i>UK</i> United Kingdom, <i>US</i> United States, <i>COPD</i> chronic obstructive pulmonar version 9. Confirmed COPD, <i>COPD</i> confirmed according to spirometry criteria "Age and gender presented as vaccinated/unvaccinated or controls "Age and gender presented as vaccinated/unvaccinated or controls "Grow quality according to Scottish Intercollegiate Guidelines Network (SIGN) checklists [21]. Studies classified as of low or acceptable quality "Grose et al., 2004 and Gorse et al., 2003 describe the same RCT "describe the same RCT" ^d desitanont et al., 2004, Wongsurakiat et al., 2014 a subpopulation of Chen et al., 2013 is used "In the study of Sung et al., 2014 a subpopulation of Chen et al., 2013 is used	d controlled trial, <i>SD</i> stanc firmed according to spiro ted/unvaccinated or contro tercollegiate Guidelines Ne 33 describe the same RCT et al., 2004a and Wongsure population of Chen et al.,	dard deviation, <i>UK</i> United King metry criteria ols twork (SIGN) checklists [21]. Stu twork al, 2004b describe the skiat et al, 2004b describe the 2013 is used	dom <i>, US</i> United Stat Idies classified as of I same RCT, with mino	es, <i>COPD</i> chronic ow or acceptable r discrepancies in	: obstructive p quality i patient chara	ulmonary disease, cteristics	N number of subjects, <i>RCT</i> randomised controlled trial, <i>SD</i> standard deviation, <i>UK</i> United Kingdom, <i>US</i> United States, <i>COPD</i> chronic obstructive pulmonary disease, <i>ICD-9</i> international classification of disease version 9. Confirmed COPD, <i>COPD</i> confirmed according to spirometry criteria ^A Age and gender presented as vaccinated/unvaccinated or controls ^b Study quality according to Scottish Intercollegiate Guidelines Network (SIGN) checklists [21]. Studies classified as of low or acceptable quality ^{conse} et al., 2004, wongsurakiat et al., 2003 describe the same RCT, with minor discrepancies in patient characteristics ^d to fand of Sung et al., 2014 a subpopulation of Chen et al., 2013 is used ^{en} th the study of Sung et al., 2014 a subpopulation of Chen et al., 2013 is used

Percentage with 24-fold increase of antibody titres (95% CI) (n/N) 43% (9.9–81.6) (3/7) 80.0% (69.6–87.5) (60/75) 84.0% (74.1–90.6) (63/75) 61.3% (50.0–71.5) (46/75) 61.3% (50.0–71.5) (46/75) 84.1% (73.7–90.9) (58/69) 84.1% (73.7–90.9) (58/69) 59.4% (47.6–70.2) (41/69) 59.4% (47.6–70.2) (11/32) 34.4% (18.6–53.2) (11/32) 80.0% (67.7–89.2) (48/60)‡ 76.7% (64.0–86.6) (46/60)‡ 76.7% (64.0–86.6) (46/60)‡ 50.0% (36.8–63.2) (30/60)‡ 46.2% (19.2–74.9) (6/13)	Reference	Country	Influenza season	Vaccine type	Influenza type/subtype	Immunogenicity outcome	
Australia 2010 ^a TV Type A/H1N1 43% (9.9–81.6) (3/7) Thailand 2006–2007 TV All subjects 17ype A/H1N1 80.0% (69.6–87.5) (60/75) Thailand 2006–2007 TV All subjects 84.0% (74.1–90.6) (63/75) Type A/H3N2 84.0% (74.1–90.6) (63/75) 17ype A/H3N2 84.0% (74.1–90.6) (63/75) Type A/H3N2 84.0% (74.1–90.6) (63/75) 17ype A/H3N2 84.1% (73.7–90.9) (53/69) Type A/H3N2 84.1% (73.7–90.9) (53/69) 17ype A/H3N2 84.1% (73.7–90.9) (53/69) US 1998–1999 TV + placebo Type A/H3N2 84.1% (73.7–90.9) (17/32) US 1998–1999 TV + placebo Type A/H3N2 59.4% (47.6–70.2) (41/69) US 1998–1999 TV + placebo Type A/H3N2 59.4% (47.6–70.2) (41/69) US 1997–1998 TV /2 doses) ^b Type A/H3N2 59.4% (47.6–70.2) (41/69) US 1997–1998 TV /2 doses) ^b Type A/H3N2 59.4% (47.6–70.2) (41/69) US 1997–1998 TV /2 doses) ^b Type A/H3N2 76.7% (640–66.6) (46/60)#						Percentage with 24-fold increase of antibody titres (95% CI) (n/N)	Percentage with antibody titre ≥1:40 (95% Cl) (n/N)
Thailand 2006–2007 TV All subjects Type A/HN1 80.0% (69.6–87.5) (60/75) Type A/HN1 80.0% (69.6–87.5) (60/75) Type A/HN1 80.0% (74.1–90.6) (63/75) Type A/HN1 80.0% (74.1–90.6) (63/75) Type A/HN1 Type A/HN1 80.0% (69.6–87.5) (46/75) 84.0% (74.1–90.6) (63/75) Type A/HN1 Type A/HN1 79.7% (68.8–87.5) (55/69) 84.1% (73.7–90.9) (58/69) US 1998–1999 TV + placebo Type A/H1N1 79.7% (64.6–76.3) (19/32) US 1998–1999 TV + placebo Type A/H1N1 59.4% (47.6–70.2) (11/732) Us 1998–1999 TV + placebo Type A/H3N2 54.4% (40.6–76.3) (19/32) Us 1998–1999 TV + placebo Type A/H3N2 54.4% (18.6–53.2) (11/32) Us 1997–1998 TV (2 doses) ^b Type A/H3N2 76.7% (64.0–86.6) (40/60) [‡] Us 1997–1998 TV (2 doses) ^b Type A/H3N2 76.7% (19.2–7/49) (6/13) Us 1994–1995 TV (2 doses) ^b Type A/H3N2 76.7% (19.2–7/49) (6/13) US 1994–1995 TV + placebo	Nath et al., 2014 [34]	Australia	2010 ^a	TIV	Type A/H1N1	43% (9.9–81.6) (3/7)	100% (83.2–100) (20/20)
Type A/HIN1800% (696–875) (60/75)Type A/H3N2Type A/H3N2840% (74.1–90.6) (63/75)Type A/H3N2Type A/H3N2840% (74.1–90.6) (63/75)Type B $(1.3\% (500-71.5) (46/75)$ Subjects > 60 yearType A/H3N179.7% (688–875) (55/69)Type A/H3N2Type A/H3N284.1% (73.7–90.9) (58/69)US1998–1999TV+ placeboType A/H3N2Subjects > 60 yearType A/H3N259.4% (47.6–70.2) (41/69)Type A/H3N2TV+ placeboType A/H3N2Thaliand1997–1998TV (2 doses) ^b Thaliand1997–1998TV (2 doses) ^b Type A/H3N253.1% (34.7–709) (17/32)Thaliand1997–1998Tho 1997–1998TV (2 doses) ^b Type A/H3N253.1% (34.7–709) (17/32)Type A/H3N253.1% (34.7–709) (17/32)US1994–1995TV + placeboType A/H3N2Type A/H3N276.7% (640–86.6) (46/60)#Type A/H3N276.7% (192–74.9) (6/13)US1994–1995TV + placeboType A/H3N1US1994–1995TV + placeboType A/H3N1LUS1994–1995TV + placeboType A/H3N1LUS1994–1995TV + placeboType A/H3N1LUS1994–1995LUS1994–1995LUS1994–1995LUS1994–1995LUS1994–1995LUS1994–1995LUS1994–1995LUS1994–1995LUS1994–1995	Chuaychoo et al., 2010 [31]	Thailand	2006-2007	TIV	All subjects		
Type A/H3N2 B4.0% (74.1-90.6) (63/75) Type B 61.3% (500-71.5) (46/75) Subjects > 60 year 59.00-71.5) (46/75) Subjects > 60 year 79.7% (68.8-87.5) (55/69) Type A/HN1 79.7% (68.8-87.5) (58/69) Type A/HN1 79.7% (68.8-87.5) (58/69) Type A/HN1 59.4% (47.6-70.2) (41/69) US 1998-1999 TIV+ placebo Type A/HN1 Thailand 1997-1998 TIV (2 doses) ^b Type A/HN1 59.4% (47.6-70.2) (41/69) Thailand 1997-1998 TIV (2 doses) ^b Type A/HN1 80.0% (67.7-89.2) (48/60)‡ US 1997-1998 TIV (2 doses) ^b Type A/HN1 80.0% (67.7-89.2) (48/60)‡ US 1994-1995 TIV (2 doses) ^b Type A/HN1 26.7% (64.0-86.6) (46/60)‡ US 1994-1995 TIV + placebo Type A/HN1 46.2% (19.2-74.9) (6/13)					Type A/H1N1	80.0% (69.6–87.5) (60/75)	93.3% (85.1–97.1) (70/75)
Type B 61.3% (500–71.5) (46/75) Subjects > 60 year Subjects > 60 year Type A/H1N1 79.7% (68.8–87.5) (55/69) Type A/H3N2 84.1% (73.7–90.9) (58/69) Type A/H3N2 84.1% (73.7–90.9) (58/69) US 1998–1999 TV+ placebo Type A/H3N2 59.4% (47.6–70.2) (41/66) Type A/H3N2 59.4% (47.6–70.2) (17/32) Type A/H3N2 53.1% (34.7–70.9) (17/32) Thailand 1997–1998 TV(2 doses) ^b Type A/H3N2 53.1% (34.7–70.9) (17/32) Thailand 1997–1998 TV(2 doses) ^b Type A/H3N2 53.1% (34.7–70.9) (17/32) US 1994–1995 TV/ Placebo US 1994–1995 TV + placebo US 1994–1995 TV + placebo Type A/H3N2 50.0% (36.8–63.2) (30/60) [‡]					Type A/H3N2	84.0% (74.1–90.6) (63/75)	88.0% (78.7–93.6) (66/75)
Subjects > 60 year Type A/HINI 79.7% (688–87.5) (55/69) Type A/H3N2 84.1% (73.7–90.9) (58/69) US 1998–1999 TV+ placebo Type A/H1NI 59.4% (47.6–70.2) (41/69) US 1998–1999 TV+ placebo Type A/H3N2 59.4% (47.6–70.2) (41/69) Thailand 1997–1998 TV+ placebo Type A/H3N2 53.1% (34.7–70.9) (17/32) Thailand 1997–1998 TV (2 doses) ^b Type A/H3N2 53.1% (34.7–70.9) (17/32) Thailand 1997–1998 TV (2 doses) ^b Type A/H3N2 53.4% (18.6–53.2) (11/32) US 1994–1995 TV (2 doses) ^b Type A/H3N2 76.7% (64.0–86.6) (46/60) [‡] US 1994–1995 TV + placebo Type A/H3N2 76.7% (64.0–86.6) (46/60) [‡]					Type B	61.3% (50.0–71.5) (46/75)	72.0% (61.0–80.9) (54/75)
Type A/HINI 79.7% (688–875) (55/69) Type A/H3N2 B4.1% (73.7–90.9) (58/69) Type A/H3N2 B4.1% (73.7–90.9) (58/69) US 1998–1999 TV+ placebo Type A/H1N1 US 1998–1999 TV+ placebo Type A/H1N1 59.4% (40.6–70.2) (41/69) US 1998–1999 TV+ placebo Type A/H1N1 59.4% (40.6–76.3) (19/32) Thailand 1997–1998 TV (2 doses) ^b Type A/H1N1 80.0% (677–89.2) (48/60)‡ Thailand 1997–1998 TV (2 doses) ^b Type A/H1N1 80.0% (677–89.2) (48/60)‡ US 1994–1995 TV + placebo Type A/H1N1 80.0% (677–89.2) (48/60)‡ US 1994–1995 TV + placebo Type A/H1N1 46.2% (19.2–74.9) (6/13)					Subjects > 60 year		
Type A/H3N2 84.1% (73.7–90.9) (58/69) US 1998–1999 TV + placebo Type A/H3N2 84.1% (73.7–90.9) (58/69) US 1998–1999 TV + placebo Type A/H3N2 59.4% (47.6–70.2) (41/69) Thailand 1997–1998 TV + placebo Type A/H3N2 53.1% (34.7–70.9) (17/32) Thailand 1997–1998 TV (2 doses) ^b Type A/H3N2 53.1% (34.7–70.9) (17/32) Thailand 1997–1998 TV (2 doses) ^b Type A/H3N2 53.1% (34.7–70.9) (17/32) US 1994–1995 TV (2 doses) ^b Type A/H3N2 76.7% (64.0–86.6) (46/60)‡ US 1994–1995 TV + placebo Type A/H1N1 80.0% (57.2–89.2) (30/60)‡ US 1994–1995 TV + placebo Type A/H1N1 46.2% (19.2–74.9) (6/13)					Type A/H1N1	79.7% (68.8–87.5) (55/69)	94.2% (86.0–97.7) (65/69)
Type B 59.4% (47.6–70.2) (41/69) US 1998–1999 TV + placebo Type A/HIN1 59.4% (47.6–70.2) (11/69) Type A/H 59.4% (40.6–76.3) (19/32) Type A/HIN1 59.4% (40.6–76.3) (19/32) Thailand 1997–1998 TV (2 doses) ^b Type A/HIN1 80.0% (67.7–89.2) (41/32) Thailand 1997–1998 TV (2 doses) ^b Type A/HIN1 80.0% (67.7–89.2) (46/60)‡ US 1994–1995 TV + placebo Type A/HIN1 80.0% (67.2–84.9) (6/13)					Type A/H3N2	84.1% (73.7–90.9) (58/69)	88.4% (78.8–94.0) (61/69)
US 1998-1999 TV + placebo Type A/HIN1 59.4% (40.6–76.3) (19/32) Type A/H3N2 53.1% (34.7–70.9) (17/32) Thailand 1997-1998 TV (2 doses) ^b Type A/H1N1 80.0% (67.7–89.2) (48/60)‡ Thailand 1997-1998 TIV (2 doses) ^b Type A/H3N2 76.7% (64.0–86.6) (46/60)‡ US 1994-1995 TV + placebo Type A/H1N1 80.0% (19.2–74.9) (6/13)					Type B	59.4% (47.6–70.2) (41/69)	71.0% (59.4–80.4) (49/69)
Type A/H3N2 53.1% (34.7–70.9) (17/32) Type B 34.4% (18.6–53.2) (11/32) Thailand 1997–1998 TIV (2 doses) ^b Type A/H3N2 53.4% (18.6–53.2) (11/32) Thailand 1997–1998 TIV (2 doses) ^b Type A/H3N2 76.7% (64.0–86.6) (46/60)‡ US 1994–1995 TIV + placebo Type A/H1N1 46.2% (19.2–74.9) (6/13)	Gorse et al., 2004 [32]	US	1998-1999	TIV + placebo	Type A/H1N1	59.4% (40.6–76.3) (19/32)	
Thailand 1997–1998 TIV (2 doses) ^b Type A/H1N1 80.0% (67.7–89.2) (48/60)‡ Thailand 1997–1998 TIV (2 doses) ^b Type A/H3N2 76.7% (64.0–86.6) (46/60)‡ Type A/H3N2 76.7% (64.0–86.6) (46/60)‡ Type A/H3N2 76.7% (64.0–86.6) (46/60)‡ US 1994–1995 TV + placebo Type A/H1N1 46.2% (192–74.9) (6/13)					Type A/H3N2	53.1% (34.7–70.9) (17/32)	
Thailand 1997–1998 TIV (2 doses) ^b Type A/H1N1 80.0% (67.7–89.2) (48/60)‡ Type A/H3N2 76.7% (64.0–86.6) (46/60)‡ Type B 50.0% (36.8–63.2) (30/60)‡ US 1994–1995 TIV + placebo Type A/H1N1 46.2% (19.2–74.9) (6/13)					Type B	34.4% (18.6–53.2) (11/32)	1
Type A/H3N2 76.7% (64.0–86.6) (46/60)‡ Type B 50.0% (36.8–63.2) (30/60)‡ US 1994–1995 TIV + placebo Type A/H1N1 46.2% (192–74.9) (6/13)	Wongsurakiat et al., 2004 [35]	Thailand	1997-1998	TIV (2 doses) ^b	Type A/H1N1	80.0% (67.7–89.2) (48/60)‡	76.6% (64.0–86.6) (46/60)
Type B 50.0% (36.8–63.2) (30/60)‡ US 1994–1995 TIV + placebo Type A/H1N1 46.2% (19.2–74.9) (6/13)					Type A/H3N2	76.7% (64.0–86.6) (46/60)‡	86.7% (75.4–94.1) (52/60)
US 1994–1995 TIV + placebo Type A/H1N1					Type B	50.0% (36.8–63.2) (30/60)‡	45.0% (32.1–58.4) (27/60)
	Gorse et al., 1997 [33]	US	1994-1995	TIV + placebo	Type A/H1N1	46.2% (19.2–74.9) (6/13)	
					Type A/H3N2	61.5% (31.6–86.1) (8/13)	1

nationts with COPD ation in nal influ A wooks after U () + () 200 Tahla 2 Cal



differ between groups, however vaccinated patients had significantly less influenza-like illness than unvaccinated patients (5 episodes versus 15 episodes, respectively) [35]. HI antibody titres after vaccination showed that the confirmed influenza cases in the vaccinated group were non-responders to vaccination [40].

Effectiveness of the seasonal influenza vaccine

Three observational studies described all-cause mortality after seasonal influenza vaccination [12, 41, 42] (Table 4). In the prospective Spanish cohort study by Vila-Córcoles et al., [41] of 1,298 subjects with COPD, seasonal influenza vaccination did not reduce the risk of all-cause mortality

Reference	Country	Study design	Influenza season	Vaccine type	n	Efficacy outcome	Comment	
Kositanont et al., 2004 [40]	Thailand	RCT	1997–1998 ^a			ARI with confirmed influenza (incidence (n/N))	Study conducted in non-epidemic years. Most circulating A/H3N2 viruses among	
				TIV	61	8.2% (5/61)	patients with acute respiratory infections matched the vaccine strain.	
				Placebo	62	27.4% (17/62)		
Wongsurakiat et al., 2004 [35]	Thailand	RCT	1997–1998 ^a			IR of influenza-related ARI episodes		
				TIV	62	6.8 per 100 py		
				Placebo	63	28.1 per 100 py (<i>p</i> = 0.0005)		
			IR of outpatient episodes					
			TIV	62	3.4 per 100 py			
				Placebo	63	19.8 per 100 py (<i>p</i> = 0.009)		
	IR of hc	IR of hospitalisation episode						
				TIV	62	3.4 per 100 py		
				F	Placebo	Placebo	Placebo 63	8.3 per 100 py (p = 0.3)
					IR of mechanical ventilation episode			
				TIV	62	0		
				Placebo	63	5.0 per 100 py (p = 0.1)		

 Table 3 Efficacy outcomes after one year of follow-up after seasonal influenza vaccination in patients with COPD

ARI acute respiratory illness, *IR* incidence rate, *n* number of subjects, *py* person years, *RCT* randomised controlled trail, *TIV* trivalent iinfluenza vaccine, *Placebo* Vitamin B1 injection, *n/N* number of subjects with the outcome indicated over the total number of subjects

Wongsurakiat et al., 2004 and Kositanont et al., 2004 describe the same RCT

^aEnrolment between June 1997 – November 1998, subjects were followed for one year after vaccination

each year or overall during the four-year follow-up period (Hazard Ratio 0.76, 95% CI 0.52-1.06) [41]. Similarly, in a retrospective cohort study, influenza vaccination was not associated with a statistically significant reduction in the risk of all-cause death in the year following immunisation (Odds Ratio 0.76, 95% CI 0.41–1.40) [14]. By contrast, a retrospective study in the UK using The Health Improvement Network (THIN) which included data from almost 41,000 patients with COPD, showed a protective effect of seasonal influenza vaccination [42]. Over an average 6.8 year follow-up period between 1988 and 2006, influenza vaccination was associated with a reduced risk of allcause mortality by 41% (RR 0.59 [95% CI 0.57-0.61]) [42]. Wang et al. [12] also found that influenza vaccination was associated with significantly reduced mortality due to COPD as identified by ICD-9 codes, in more than 102,000 elderly individuals \geq 65 years considered at low risk and at high risk (recent hospital admission or chronic disease) for severe influenza (Table 4).

Four observational studies of varying size (three of retrospective cohort design and one self-controlled case-series) described hospitalisation episodes in patients with COPD after seasonal influenza vaccination [43–46] (Table 4). A retrospective study of more than 25,000 individuals using the Taiwan National Health Insurance Research Dataset (2000–2007) showed an associated benefit of seasonal influenza vaccination in elderly patients

(≥65 years, *p* < 0.05) but not in younger age groups, on the hospitalisation rate attributable to heart failure [45]. A sub-analysis of patients with COPD who were aged ≥55 years showed that the hazard ratio of hospitalisation due to acute coronary syndrome was significantly lower (*p* < 0.001) in vaccinated individuals than unvaccinated individuals over eight years of follow-up [46]. This study also demonstrated a significant benefit (*p* < 0.001) in repeating influenza vaccinations in the same patient across several study seasons; four or more vaccinations over eight influenza seasons resulted in a substantial reduction in hospitalisations due to acute coronary syndrome in patients with COPD.

Menon et al., [43] assessed 87 Indian patients one year before and one year after influenza vaccination (2004– 2006) using a self-controlled case series study design. Seasonal influenza vaccination was associated with a reduction in the risk of hospitalisation in the overall COPD patient population (p = 0.02), but not when groups were further classified by illness severity: i.e., with mild, moderate or severe disease [43]. ARI occurred significantly more frequently in the pre-vaccination year than in the post-vaccination year (27.6% [24/87] versus 9.2% [8/87], p = 0.005). Hospitalisations also occurred significantly more frequently in the pre-vaccination than in the post-vaccination year (16.1% [14/87] versus 4.6% [4/87], p = 0.02). Visits to the outpatient department and number

Table 4 Effectiveness outcomes,	mortality and hospitalisation,	after seasonal influenza	vaccination in COPD patients
---------------------------------	--------------------------------	--------------------------	------------------------------

Reference (Country)	Study design	Influenza season	n	Subgroup analysis	Effectiveness outcome	Comment
					Mortality	
Schembri et al., 2009 [42]	Database study	1988–2006 ^a	40,741		<i>RR (95% CI) all-cause</i> 0.59 (0.57–0.61)	Mortality rates were higher in years when the influenza
(UK)					RR (95% CI) death associated with respiratory event 0.63 (0.58–0.68)	vaccine did not include all strains circulating during that season (RR 1.19, 95% CI 1.13–1.25).
					RR (95% Cl) with respiratory event recorded as cause of death 0.63 (0.55–0.77)	
Vila-Córcoles et al	Prospective cohort				HR (95% CI) all-cause	Mild-moderate influenza
2008 [41]	study	2002	1,298		0.48 (0.22–1.04)	activity during the study.
(Spain)		2003	1,233		0.79 (0.37–1.60)	Mixed circulation of influenza A and B, with generally good
		2004	1,149		0.95 (0.48-2.03)	matches with vaccine strains
		2005	1,050		0.87 (0.43–1.77)	
		All seasons	-		0.76 (0.52–1.06)	
Wang et al., [12] (Taiwan)	Retrospective population-based	2001	102,698 elderly		RR (95% CI) with COPD recorded as cause of death	Good match between epidemic strains and vaccine
	cohort study		,	High-risk ^b	0.45 (0.32-0.63)	strains [55]
				Low-risk	0.47 (0.26–0.83)	
					Hospitalisation	
Chen et al., 2013 ^c [45] (Taiwan)	Retrospective, Database study	2000–2007 ^a		Gender	HR (95% CI) due to heart failure	Good match between epidemic strains and vaccine
(Taiwan)			11,749	Female	0.48 (0.33–0.68)	strains except for 2001–02
			13,860	Male	0.42 (0.32–0.57)	(B mismatch), 2003–04 (A/H3N2 mismatch) [55]
				Age groups	HR (95% Cl) due to heart failure	(• • • • • • • • • • • • • • • • • • •
			13,218	≤44 years	3.96 (0.50–31.11)	
			4,669	45–54 years	2.67 (0.95–7.50)	
			3,455	55–64 years	0.65 (0.38–1.10)	
			2,854	65–74 years	0.37 (0.26–0.52)	
			1,413	≥75 years	0.38 (0.26–0.55)	
			25,609	All subjects	0.44 (0.35–0.55)	
6ung et al., 2014 ^c [46] Taiwan)	Retrospective, Database study	2000–2007 ^a	7,722	≥ 55 years	HR (95% CI) due to acute coronary syndrome	As above
				Influenza season	0.45 (0.35–0.57)	
				Non- influenza season	0.48 (0.37–0.62)	
				All seasons	0.46 (0.39–0.55)	
Menon et al., 2008 [43] (India, New Delhi)	Self-controlled case series	2004–2006		COPD severity	RR (p-value) post-vaccination year compared to pre-vaccination year Hospitalisation	Poorly matched seasons in 2005 and 2006 for influenza A strains (data for Kolkata) [56].
			32	Mild	0.33 (0.31)	
			17	Moderate	0.5 (0.41)	
			38	Severe	0.14 (0.15)	
			07	Tetel	0.28 (0.02)	
			87	Total	0.28 (0.02)	

Table 4 Effectiveness outcomes, mortality and hospitalisation, after sea	asonal influenza vaccination in COPD patients (Contin	iued)
---	---	-------

			32	Mild	0.4 (0.26)	
			17	Moderate	0.4 (0.21)	
			38	Severe	0.25 (0.02)	
			87	Total	0.33 (0.005)	
Montserrat-Capdevila et al., 2014 [44] (Spain)	Retrospective cohort : study	2011–2012		COPD severity	OR (95% Cl) due to COPD exacerbations	Moderately severe influenza season. Moderate-to good
			1,099	Mild	0.083 (0.042–0.163)	matches for predominant circulating A/H1N1 and
			108	Moderate	0.133 (0.021–0.844)	A/H3N2 viruses. Poor match
			62	Severe	0.305 (0.024–3.813)	for type B [14]
			54	Very severe	0.067 (0.009–0.505)	
			1,323	Total	0.092 (0.052–0.165)	

Cl confidence interval, *COPD* chronic obstructive disease, *HR* hazard ratio, *n* number of subjects, *OR* odds ratio, *RR* relative risk, *UK* United Kingdom Disease severity by Menon et al., 2008: mild: FEV₁ > 70% predicted; moderate: FEV₁ = 50–69% predicted; severe: FEV₁ < 50% predicted. Disease severity by Montserrat-Capdevila et al., 2014: mild: FEV₁ > 80% predicted; moderate: FEV₁ = 50–80% predicted; severe: FEV₁30–50% predicted; very severe: FEV₁ < 30% predicated

^aData from different influenza seasons were not separately analysed

^bHigh risk defined as recent hospital admission or chronic disease

^cIn the study of Sung et al., 2014 a subpopulation of Chen et al., 2014 is used

of patients who required mechanical ventilation did not differ between pre- and post-vaccination years.

Montserrat-Capdevila et al., [44] studied the risk of hospitalisation due to exacerbations in 1,323 vaccinated (mean age 75.6 years) and unvaccinated (mean age 57.1 years) Spanish patients with COPD during the 2001–2002 influenza season. The odds ratio (OR) (95% CI) for the risk of hospitalisation due to COPD exacerbations for vaccination compared with no vaccination was 0.092 (0.052–0.165). The effectiveness of influenza vaccination in preventing hospitalisation was 90.8% (95% CI 83.5–94.8).

Quality of life measures or treatment costs

Our search returned no studies describing the impact of influenza vaccination on quality of life measures or treatment costs for patients with COPD. However, an economic evaluation was found to have been conducted in Thailand based on the results of the randomised controlled efficacy study described above [35, 40]. The authors noted that the majority (90%) of the cost of treating COPD exacerbations was attributable to hospitalisation. They concluded that influenza immunisation was cost-effective in patients with COPD, with a greater costbenefit in those with more severe underlying disease [47].

Discussion

Ten years after Poole et al., [18] reported a systematic review of RCTs that examined influenza vaccination in patients with COPD, we identified only one new RCT contributing to this body of data. The paucity of studies is not unexpected in view of well-established recommendations to immunise patients with COPD against influenza, making placebo-controlled trials ethically questionable and thus difficult to conduct. Indeed, the only RCT we identified since the review by Poole et al., was an open label study to assess the immunogenicity of two different influenza vaccines [31]. Unlike Poole et al., we did not include RCTs conducted in mixed patient populations with cardiac or pulmonary conditions or elderly with chronic diseases. Three RCTs (four references) were included in both reviews [33, 35, 38, 39]. Nevertheless, the conclusions of the reviews of RCTs are comparable: that immunisation with seasonal influenza vaccines appears to reduce acute exacerbations in patients with COPD. In the current setting where placebocontrolled clinical trials are not possible to conduct, observational studies play an important role in describing the real-world impacts of vaccination in specific populations, and better reflect the true impact of vaccination during the post-licensure phase. For this reason, we included observational studies in our review, and identified seven studies that evaluated immunogenicity, safety or effectiveness of influenza vaccination in patients with COPD. We also built on the review of Poole et al., by reviewing the immunogenicity of seasonal influenza vaccines in patients with COPD.

An impaired immune response to vaccination and infection in patients with COPD has been described [34, 48]. Immunogenicity in this population may also be influenced by immune senescence in older adults, comorbidities, and the use of immunosuppressants. Influenza vaccination was immunogenic in patients with COPD in the five studies that reported on vaccine immunogenicity [31–35]. High levels of seroprotection were achieved in all studies for most vaccine strains and CHMP criteria indicating acceptable immunogenicity levels were achieved in most studies. However, further studies which identify patients at risk of poor response, and the underlying mechanisms, may enable development of improved vaccine strategies for select populations. In only one of the five studies, immune response was studied together with vaccine efficacy in the same patients. Patients with confirmed influenza in the vaccinated group proved to be non-responsive to influenza vaccination [35].

Influenza vaccination had an acceptable safety profile in patients with COPD. There was no consistent evidence that vaccination was associated with reduced lung function or an increased risk of exacerbations in the weeks following vaccination.

Seven studies assessed efficacy/effectiveness of influenza vaccination in preventing adverse clinical outcomes or deaths in patients with COPD using a diverse range of study designs. These studies provided contrasting results linked to different patient characteristics and outcomes studied. Six of the seven studies showed a potential benefit of vaccination over no vaccination. The results of three studies that utilised information from large national health databases showed that influenza vaccination significantly reduced all-cause mortality, deaths associated with a respiratory event and episodes of acute coronary syndrome in patients with COPD, as well as heart failure in persons ≥ 65 years of age. The latter two results suggesting there might be a relation between influenza infection and acute coronary syndrome and heart failure, as is theorized in other studies [49]. Smaller cohort studies showed that influenza vaccination significantly reduced the risk of ARIs and hospitalisation due to COPD exacerbations, as well as the number of outpatient visits. It is worth noting that in one of these studies conducted in Thailand where influenza vaccine had not been previously available, two vaccine doses were administered [35, 40]. It is not certain whether these results are directly applicable to countries where influenza vaccines have been in use for decades, and where a single dose is routinely administered.

Although there was one prospective study that showed no evidence that influenza vaccination reduced deaths in patients with COPD, the results overwhelmingly support a beneficial effect of influenza vaccination on clinical outcomes in patients with COPD. With a mean patient age of 65 year or older in most studies, it is not known whether the benefits of influenza vaccination can be extended to younger patients. Furthermore, efficacy/effectiveness studies were conducted over a period of 15 years. The influenza strains contributing to influenza epidemics vary annually [50], influencing the severity and length of each season. Influenza vaccine components are reviewed annually and the included strains may be updated on WHO recommendations to match the new circulating strains according to the evolution of influenza viruses. Depending on the degree of similarity or difference between the circulating viruses and the strains included in the vaccines, a mismatch can occur, impacting the seasonal influenza vaccine effectiveness [50]. The impact of vaccination is greatest in well matched seasons, and lowest in poorly matched seasons or so called mismatched seasons [50]. However, most of the studies that evaluated efficacy or effectiveness outcomes were conducted in moderately severe influenza seasons with moderate-to-good matches between circulating strains and vaccine strains. One study which segregated the results according to the level of matching between circulating and vaccine strains found that mortality rates were higher in years when the influenza vaccine did not include all strains circulating during that season (RR 1.19, 95% CI 1.13–1.25) [42].

Other potential limitations of this review include that only 13 studies were identified, of which almost one half (6/13) were assessed as being of low quality. Few studies addressed each outcome of interest (immunogenicity, safety or reactogenicity, efficacy, effectiveness), only one study was found that assessed the cost-effectiveness of influenza vaccination, and none assessed the impact on quality of life in this population. During study selection no limits were set on sample size which meant that some studies with relatively low sample sizes, and hence lacking statistical power to be conclusive, were included. In contract to RCTs, in observational studies the patient groups with and without vaccination might differ significantly in characteristics (such as age, comorbidities or COPD severity). Adequate statistical methods should be used to minimize the effects of these differences. However, residual confounding cannot be completely ruled out in observational studies.

Strengths of this review include the focus on studies that specifically assessed COPD and not mixed chronic conditions, the inclusion of immunogenicity data in COPD patients, and the inclusion of observational studies that contribute to understanding the impact of influenza vaccination on long term clinical outcomes including exacerbations, hospitalisations and deaths.

Since the date of our search we have identified two additional articles of interest. A retrospective cohort study of 899 patients with COPD in Spain reported by Garrastazu et al., [14] indicated that influenza vaccination significantly reduced the risk of severe (hospitalised) exacerbations in the year following immunisation (OR 0.54 (0.35-0.84)), with a greater effect in those patients with more severe COPD. Lall et al. [51] published a literature review summarising effectiveness data until June 2014 for influenza immunisation in patients with COPD living in low and middle-income countries and concluded that influenza immunisation was beneficial in these regions. While our review and that of Lall et al., are complementary, they differ in terms of the search dates, such that we were able to include several later studies, and in the population studied; in contrast with our specific focus on patients with COPD, Lall et al., included populations in which up to 90% of individuals did not have COPD.

Despite longstanding recommendations for seasonal influenza vaccination for high risk patients including those with chronic respiratory disease, vaccination rates remains below target levels. ECDC reported seasonal influenza vaccination coverage in patients with chronic medical conditions in 2012–2013 ranging from 28% in Portugal to 80% in the UK and Northern Ireland [9]. In the US, the coverage rate among adults 18-64 years with at least one selected high-risk condition (asthma, diabetes or heart disease) was estimated to be 48% in 2014-2015 [15]. Few data specifically report on influenza vaccine coverage in patients with COPD. A study in Spain showed a seasonal influenza vaccination coverage rate of 60% in 2010 in a population of patients aged ≥40 years with COPD [52]. Targets for seasonal influenza vaccination coverage in at-risk groups are 75% in EU countries [9] and 90% for non-institutionalised high-risk adults 18-64 years of age in the US [53]. Remaining uncertainties about the perceived risk of influenza vaccine-induced exacerbations, the lack of awareness of influenza-associated complications, and the variability of influenza vaccine effectiveness from year-to-year, may contribute to the under-use of influenza vaccine in high risk groups such as those with COPD despite existing supportive recommendations [43].

Conclusion

Prevention of exacerbations of COPD caused by influenza infections is important for patients with COPD. Seasonal influenza vaccination is recommended by international and national health organisations; nonetheless coverage remains sub-optimal compared to recommended targets. Although we identified a limited number of well-designed, adequately powered and comparable studies aiming to evaluate seasonal influenza vaccine in patients with COPD, the studies supported current recommendations and indicated a positive benefit-risk ratio of vaccination in this population. The available data support annual influenza immunisation of patients with COPD. Knowledge gaps remain in the impact of disease severity and co-morbidity on influenza vaccine effectiveness [54]. Additional large and well-designed observational studies would contribute to a better understanding of the impact of disease severity and patient characteristics on the response to influenza vaccination.

Additional files

Additional file 1: Search strategy. (XLSX 33 kb)

Additional file 2: Summary tables Safety results. Table S1 COPD Exacerbations after seasonal influenza vaccination. Table S2 Spirometric results before, 1 week and 3–4 weeks after seasonal influenza vaccination. Table S3: Local and systemic effects after seasonal influenza vaccination (most frequent effects). (XLSX 93 kb)

Abbreviations

ARI: Acute respiratory illness; CBER: Center for biologics evaluation and research; CHMP: Committee for medicinal products for human use; CI: Confidence interval; COPD: Chronic obstructive pulmonary disease; ECDC: European centre for disease control and prevention; EU: European union; HI: Haemagglutination inhibition; ICD-9: International statistical classification of diseases and related health problems, ninth edition; OR: Odds ratio; PRISMA: Preferred reporting items for systematic reviews and meta-analysis; QIVs: Quadrivalent vaccines; RCTs: Randomised controlled trials; RR: Risk ratio; THIN: The health improvement network; TIVs: Trivalent vaccines; UK: United Kingdom; US: United States; WHO: World health organization

Acknowledgment

The authors thank Anouk Oordt and Jennifer Eeuwijk (Pallas, Health Research and Consultancy, Rotterdam, The Netherlands) for their contribution to the design of the literature review, data collection, for having performed the analysis, and for writing assistance, Joanne Wolter (Independent medical writer on behalf of GSK) for reviewing the manuscript, and Bruno Dumont and Veronique Gochet (publication manager and assistant, Business and Decision Life Sciences, on behalf of GSK) for editorial assistance and manuscript coordination.

Funding

GlaxoSmithKline Biologicals SA funded this study and was involved in all stages of study conduct, including analysis of the data. GlaxoSmithKline Biologicals SA also took in charge all costs associated with the development and publication of this manuscript.

Availability of data and materials

Not applicable.

Authors' Contribution

The idea and contents of the article emerged from discussions among the authors RBB, GDS, DS and NM. RBB, GDS, DS and NM defined the criteria of the literature search. RBB, PB, GDS, DS, JMD and NM reviewed the outcome of the data collection and the systematic review report. All authors participated to the interpretation of the data. All authors provided input during the development of this manuscript, had full access to the data, and gave final approval before submission.

Competing interest

Rafik Bekkat-Berkani, Philippe Buchy, Jeanne-Marie Devaster and Nadia Meyer are employed by the GSK group of companies. Gael Dos Santos reports he was employed by Business & Decision Life Sciences on behalf of GSK at the time of the study and is now employed by the GSK group of companies. Rafik Bekkat-Berkani, Gael Dos Santos, Philippe Buchy, Jeanne-Marie Devaster and Nadia Meyer holds shares in the GSK group of companies. Dimitris Stefanidis reports he was employed by the GSK group of companies at the time of the study, and is now employed by Boehringer Ingelheim. Tom Wilkinson reports grants from the GSK group of companies, during the conduct of the study; and payments from Boehringer Ingelheim, personal fees from Astra Zeneca and Retroscreen, and directorship of mymhealth Ltd, outside the submitted work.

Consent for publication

Not applicable.

...

Ethics approval and consent to participate

Not applicable.

Publisher's Note

Springer Nature remains neutral with regard to jurisdictional claims in published maps and institutional affiliations.

Author details

¹GSK, Wavre, Belgium. ²Clinical and Experimental Sciences, Faculty of Medicine, University of Southampton, Southampton, UK. ³GSK, Singapore, Singapore. ⁴Business & Decision Life Sciences, Brussels, Belgium. ⁵GSK, Rixensart, Belgium. ⁶Present address: GSK, Wavre, Belgium. ⁷Present address: Boehringer-Ingelheim Pharma GmbH & Co. KG, Ingelheim, Germany. ⁸Present address: GSK, 5 Crescent Drive, Philadelphia, PA 19112, USA.

Received: 3 November 2016 Revised: 21 April 2017 Accepted: 25 April 2017 Published online: 03 May 2017

References

- Adeloye D, Chua S, Lee C, Basquill C, Papana A, Theodoratou E, Nair H, Gasevic D, Sridhar D, Campbell H, et al. Global and regional estimates of COPD prevalence: systematic review and meta-analysis. J Glob Health. 2015;5:020415.
- GBD Mortality and Causes of Death Collaborators. Global, regional, and national age-sex specific all-cause and cause-specific mortality for 240 causes of death, 1990–2013: a systematic analysis for the global burden of disease study 2013. Lancet. 2015;385:117–71.
- Halbert RJ, Natoli JL, Gano A, Badamgarav E, Buist AS, Mannino DM. Global burden of COPD: systematic review and meta-analysis. Eur Respir J. 2006;28:523–32.
- Global Initiative for Chronic Obstructive Lung Disease (GOLD. Global strategy for the diagnosis, management, and prevention of chronic obstructive lung disease (updated 2013), Global initiative for chronic obstructive lung disease. 2013.
- Kostikas K, Patalano F, Clemens A. Prediction and prevention of exacerbations and mortality in patients with COPD. Expert Rev Respir Med. 2016;10(7):739–53.
- Ehteshami-Afshar S, FitzGerald JM, Doyle-Waters MM, Sadatsafavi M. The global economic burden of asthma and chronic obstructive pulmonary disease. Int J Tuberc Lung Dis. 2016;20:11–23.
- Miravitlles M, Anzueto A. Role of infection in exacerbations of chronic obstructive pulmonary disease. Curr Opin Pulm Med. 2015;21:278–83.
- Mohan A, Chandra S, Agarwal D, Guleria R, Broor S, Gaur B, Pandey RM. Prevalence of viral infection detected by PCR and RT-PCR in patients with acute exacerbation of COPD: a systematic review. Respirology. 2010;15:536–42.
- European Centre for Disease Prevention and Control (ECDC). Seasonal influenza vaccination in Europe. Overview of vaccination recommendations and coverage rates in the EU member states for the 2012–13 influenza season, Technical report. European centre for disease prevention and control. 2015.
- Vaccines against influenza WHO position paper November 2012. Wkly Epidemiol Rec. 2012;87:461–476.
- Centers for Disease Control and Prevention (CDC). People at High Risk of Developing Flu–Related Complications 2015 [http://www.cdc.gov/flu/about/ disease/high_risk.htm] Accessed on 24 Feb 2016.
- 12. Wang CS, Wang ST, Lai CT, Lin LJ, Chou P. Impact of influenza vaccination on major cause-specific mortality. Vaccine. 2007;25:1196–203.
- Nichol KL, Baken L, Nelson A. Relation between influenza vaccination and outpatient visits, hospitalization, and mortality in elderly persons with chronic lung disease. Ann Intern Med. 1999;130:397–403.
- Garrastazu R, Garcia-Rivero JL, Ruiz M, Helguera JM, Arenal S, Bonnardeux C, Leon C, Llorca J, Santibanez M. Prevalence of influenza vaccination in chronic obstructive pulmonary disease patients and impact on the risk of severe exacerbations. Arch Bronconeumol. 2016;52:88–95.
- Centers for Disease Control and Prevention (CDC). Flu Vaccination Coverage, United States, 2014–15 Influenza Season 2016 [http://www.cdc. gov/flu/fluvaxview/coverage-1415estimates.htm] Accessed on 24 Feb 2016.
- Bekkat-Berkani R, Ray R, Jain VK, Chandrasekaran V, Innis BL. Evidence update: GlaxoSmithKline's inactivated quadrivalent influenza vaccines. Expert Rev Vaccines. 2016;15:201–14.
- Reed C, Meltzer MI, Finelli L, Fiore A. Public health impact of including two lineages of influenza B in a quadrivalent seasonal influenza vaccine. Vaccine. 2012;30:1993–8.
- Poole PJ, Chacko E, Wood-Baker RW, Cates CJ. Influenza vaccine for patients with chronic obstructive pulmonary disease. Cochrane Database Syst Rev. 2006:CD002733.
- Moher D, Liberati A, Tetzlaff J, Altman DG, Group P. Preferred reporting items for systematic reviews and meta-analyses: the PRISMA statement. Ann Intern Med. 2009;151:264–9. W264.
- 20. Higgins JPT, Green S. Cochrane handbook for systematic reviews of interventions version 5.1.0 the Cochrane collaboration. 2011.
- Scottish Intercollegiate Guidelines Network (SIGN). Critical Appraisal: Notes and Checklists 2015 [http://www.sign.ac.uk/methodology/checklists.html] Accessed on 24 Feb 2016.
- Kositanont U, Wongsurakiat P, Pooruk P, Maranetra N, Puthavathana P. Induction of cross-neutralizing antibody against H5N1 virus after vaccination with seasonal influenza vaccine in COPD patients. Viral Immunol. 2010;23:329–34.

- Liu JC. Influenza vaccination and reduction of hospitalization for heart failure in elderly patients with chronic obstructive pulmonary disease. Journal of Diabetes. 2013;5:178.
- Nath K, Burel J, Pritchard AL, Towers M, Looke D, Davies JE, Upham JW. Impaired immune response to influenza vaccination in chronic obstructive pulmonary disease. Intern Med J. 2011;41:13.
- Upham JW, Nath K, Pritchard AL, Towers M, Looke D, Davies JE, Burel JG. Impaired immune response to influenza vaccination in chronic obstructive pulmonary disease. Respirology. 2012;17:16.
- Center for Biologics Evaluation and Research (CBER). Guidance for industry: clinical data needed to support the licensure of seasonal inactivated influenza vaccines, Food and drug administration (FDA). 2007.
- 27. Committee for Proprietary Medicinal Products (CPMP). Note for guidance on harmonisation of requirements for influenza vaccines. The European agency for the evaluation of medicinal products. 1997.
- 28. NIAID/DMID. DMID interventional protocol template. 2011.
- Hanquet G, Valenciano M, Simondon F, Moren A. Vaccine effects and impact of vaccination programmes in post-licensure studies. Vaccine. 2013;31:5634–42.
- 30. Weinberg GA, Szilagyi PG. Vaccine epidemiology: efficacy, effectiveness, and the translational research roadmap. J Infect Dis. 2010;201:1607–10.
- Chuaychoo B, Wongsurakiat P, Nana A, Kositanont U, Maranetra KN. The immunogenicity of intradermal influenza vaccination in COPD patients. Vaccine. 2010;28:4045–51.
- Gorse GJ, O'Connor TZ, Newman FK, Mandava MD, Mendelman PM, Wittes J, Peduzzi PN. Immunity to influenza in older adults with chronic obstructive pulmonary disease. J Infect Dis. 2004;190:11–9.
- Gorse GJ, Otto EE, Daughaday CC, Newman FK, Eickhoff CS, Powers DC, Lusk RH. Influenza virus vaccination of patients with chronic lung disease. Chest. 1997;112:1221–33.
- Nath KD, Burel JG, Shankar V, Pritchard AL, Towers M, Looke D, Davies JM, Upham JW. Clinical factors associated with the humoral immune response to influenza vaccination in chronic obstructive pulmonary disease. Int J Chron Obstruct Pulmon Dis. 2014;9:51–6.
- Wongsurakiat P, Maranetra KN, Wasi C, Kositanont U, Dejsomritrutai W, Charoenratanakul S. Acute respiratory illness in patients with COPD and the effectiveness of influenza vaccination: a randomized controlled study. Chest. 2004;125:2011–20.
- Ting SCH, Crooks SW, South G. The effect of influenza vaccination on the incidence of chronic obstructive pulmonary disease exacerbations in the immediate postvaccination period. J Epidemiol Community Health. 2011;65:157–9.
- Tata LJ, West J, Harrison T, Farrington P, Smith C, Hubbard R. Does influenza vaccination increase consultations, corticosteroid prescriptions, or exacerbations in subjects with asthma or chronic obstructive pulmonary disease? Thorax. 2003;58:835–9.
- Wongsurakiat P, Maranetra KN, Gulprasutdilog P, Aksornint M, Srilum W, Ruengjam C, Sated W. Adverse effects associated with influenza vaccination in patients with COPD: a randomized controlled study. Respirology. 2004;9:550–6.
- Gorse GJ, O'Connor TZ, Young SL, Mendelman PM, Bradley SF, Nichol KL, Strickland Jr JH, Paulson DM, Rice KL, Foster RA, et al. Efficacy trial of live, cold-adapted and inactivated influenza virus vaccines in older adults with chronic obstructive pulmonary disease: a VA cooperative study. Vaccine. 2003;21:2133–44.
- Kositanont U, Kanyok R, Wasi C, Wongsurakiat P, Suthamsmai T, Maranetra N. Occurrence and protective level of influenza infections using serology in patients with COPD in vaccination study. J Med Assoc Thai. 2004;87:964–9.
- Vila-Corcoles A, Ochoa O, de Diego C, Valdivieso A, Herreros I, Bobe F, Alvarez M, Juarez M, Guinea I, Ansa X, Saun N. Effects of annual influenza vaccination on winter mortality in elderly people with chronic pulmonary disease. Int J Clin Pract. 2008;62:10–7.
- 42. Schembri S, Morant S, Winter JH, MacDonald TM. Influenza but not pneumococcal vaccination protects against all-cause mortality in patients with COPD. Thorax. 2009;64:567–72.
- Menon B, Gurnani M, Aggarwal B. Comparison of outpatient visits and hospitalisations, in patients with chronic obstructive pulmonary disease, before and after influenza vaccination. Int J Clin Pract. 2008;62:593–8.
- 44. Montserrat-Capdevila J, Godoy P, Marsal JR, Cruz I, Solanes M. Effectiveness of influenza vaccination in preventing hospital admission due to

exacerbations of chronic obstructive pulmonary disease. Enferm Infecc Microbiol Clin. 2014;32:70–5.

- Chen Cl, Sung LC, Miser JS, Fang YA, Tsai CQ, Liu JC, Li YC. Influenza vaccination may lead to reduction of hospitalization for heart failure in elderly patients with chronic obstructive pulmonary disease. J Exp Clin Med(Taiwan). 2013;5:65–8.
- Sung LC, Chen CI, Fang YA, Lai CH, Hsu YP, Cheng TH, Miser JS, Liu JC. Influenza vaccination reduces hospitalization for acute coronary syndrome in elderly patients with chronic obstructive pulmonary disease: a population-based cohort study. Vaccine. 2014;32:3843–9.
- Wongsurakiat P, Lertakyamanee J, Maranetra KN, Jongriratanakul S, Sangkaew S. Economic evaluation of influenza vaccination in Thai chronic obstructive pulmonary disease patients. J Med Assoc Thai. 2003;86:497–508.
- Yerkovich ST, Hales BJ, Carroll ML, Burel JG, Towers MA, Smith DJ, Thomas WR, Upham JW. Reduced rhinovirus-specific antibodies are associated with acute exacerbations of chronic obstructive pulmonary disease requiring hospitalisation. BMC Pulm Med. 2012;12:37.
- 49. Harskamp RE, van Ginkel MW. Acute respiratory tract infections: a potential trigger for the acute coronary syndrome. Ann Med. 2008;40:121–8.
- 50. Dos Santos G, Neumeier E, Bekkat-Berkani R. Influenza Can we cope better with the unpredictable? Hum Vaccin Immunother. 2015;12:699–708.
- Lall D, Cason E, Pasquel FJ, Ali MK, Narayan KM. Effectiveness of influenza vaccination for individuals with chronic obstructive pulmonary disease (COPD) in Low- and middle-income countries. COPD. 2016;13:93–9.
- Carreno-Ibanez LV, Esteban-Vasallo MD, Dominguez-Berjon MF, Astray-Mochales J, Gonzalez Del Yerro C, Iniesta-Fornies D, Gascon-Sancho MJ, Jimenez-Garcia R. Coverage of and factors associated with pneumococcal vaccination in chronic obstructive pulmonary disease. Int J Tuberc Lung Dis. 2015;19:735–41.
- 53. Office of Disease Prevention and Health Promotion. Immunization and Infectious Diseases. IID-12 Increase the percentage of children and adults who are vaccinated annually against seasonal influenza 2014 [http://www. healthypeople.gov/2020/topics-objectives/topic/immunization-andinfectious-diseases/objectives] Accessed on 24 Feb 2016.
- Sanei F, Wilkinson T. Influenza vaccination for patients with chronic obstructive pulmonary disease: understanding immunogenicity, efficacy and effectiveness. Ther Adv Respir Dis. 2016;10(4):349–67.
- Shih SR, Chen GW, Yang CC, Yang WZ, Liu DP, Lin JH, Chiu SC, Chen HY, Tsao KC, Huang CG, et al. Laboratory-based surveillance and molecular epidemiology of influenza virus in Taiwan. J Clin Microbiol. 2005;43:1651–61.
- Agrawal AS, Sarkar M, Ghosh S, Roy T, Chakrabarti S, Lal R, Mishra AC, Chadha MS, Chawla-Sarkar M. Genetic characterization of circulating seasonal influenza a viruses (2005–2009) revealed introduction of oseltamivir resistant H1N1 strains during 2009 in eastern India. Infect Genet Evol. 2010;10:1188–98.

Submit your next manuscript to BioMed Central and we will help you at every step:

- We accept pre-submission inquiries
- Our selector tool helps you to find the most relevant journal
- We provide round the clock customer support
- Convenient online submission
- Thorough peer review
- Inclusion in PubMed and all major indexing services
- Maximum visibility for your research

Submit your manuscript at www.biomedcentral.com/submit

